LAKESHORE DRIVE LANDSCAPE DESIGN CONCEPTS

Client:












KINOSOO BEACH

Local Precedent





- (3E) WASHROOM / CHANGE ROOM

- (3H) "SAIL" SHADE STRUCTURE
- (3) KINOSOO ENTRY ART PIECE



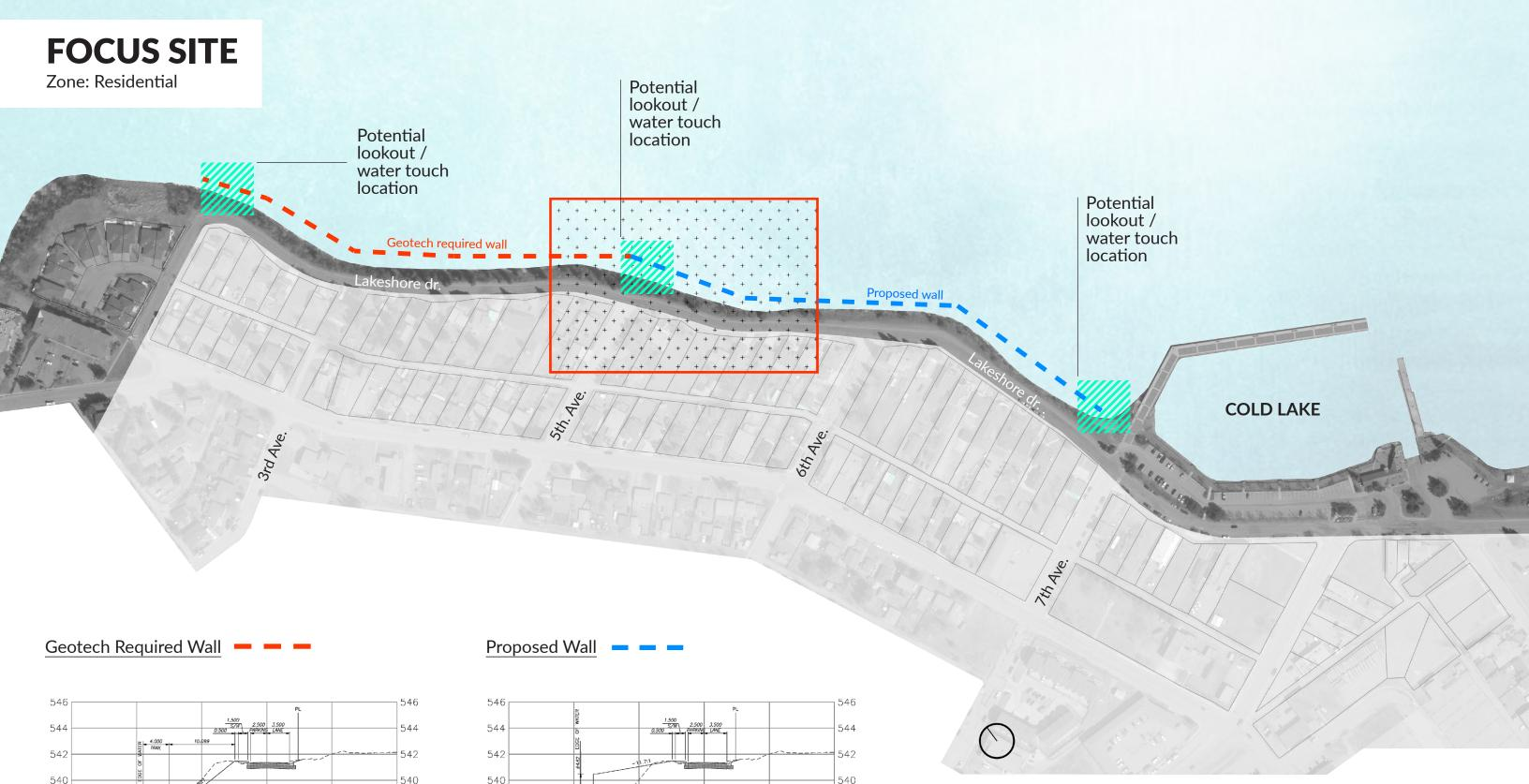
OTTER ENTRY

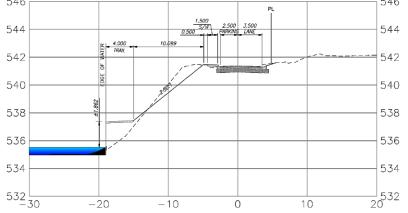
- (4A) FOREST AREA
- (IB) FOREST TRAIL
- (+C) PICNIC SHELTER
- (4D) PICNIC TABLE
- (IE) BIOSWALE
- 4F) ANGLE PARKING
- (4G) ENTRY PLAZA

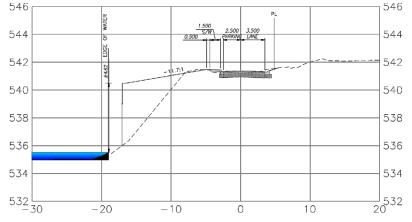


BEAVER ENTRY

- SA BAND STAND
- 58 ENTRY PLAZA
- SC ANGLE PARKING
- 50 LODGE PLAY AREA
- SE MULTI-SPORT COURT
- SFI BEACH VOLLEY BALL
- 5G GATHERING AREA
- 5H KINOSOO PROMENADE
- (5) BIOSWALE
- 5J OVER FLOW BRIDGE
- 5K BEACH BOSWALE
- SL) ZIP LINE
- 5M NON-PERMANENT DOCK








PRECEDENTS

The design is inspired by the organic, flowing forms found in Alex Janvier's artwork, which will be translated into landscape elements. This is the same work that inspired Kinosoo beach.



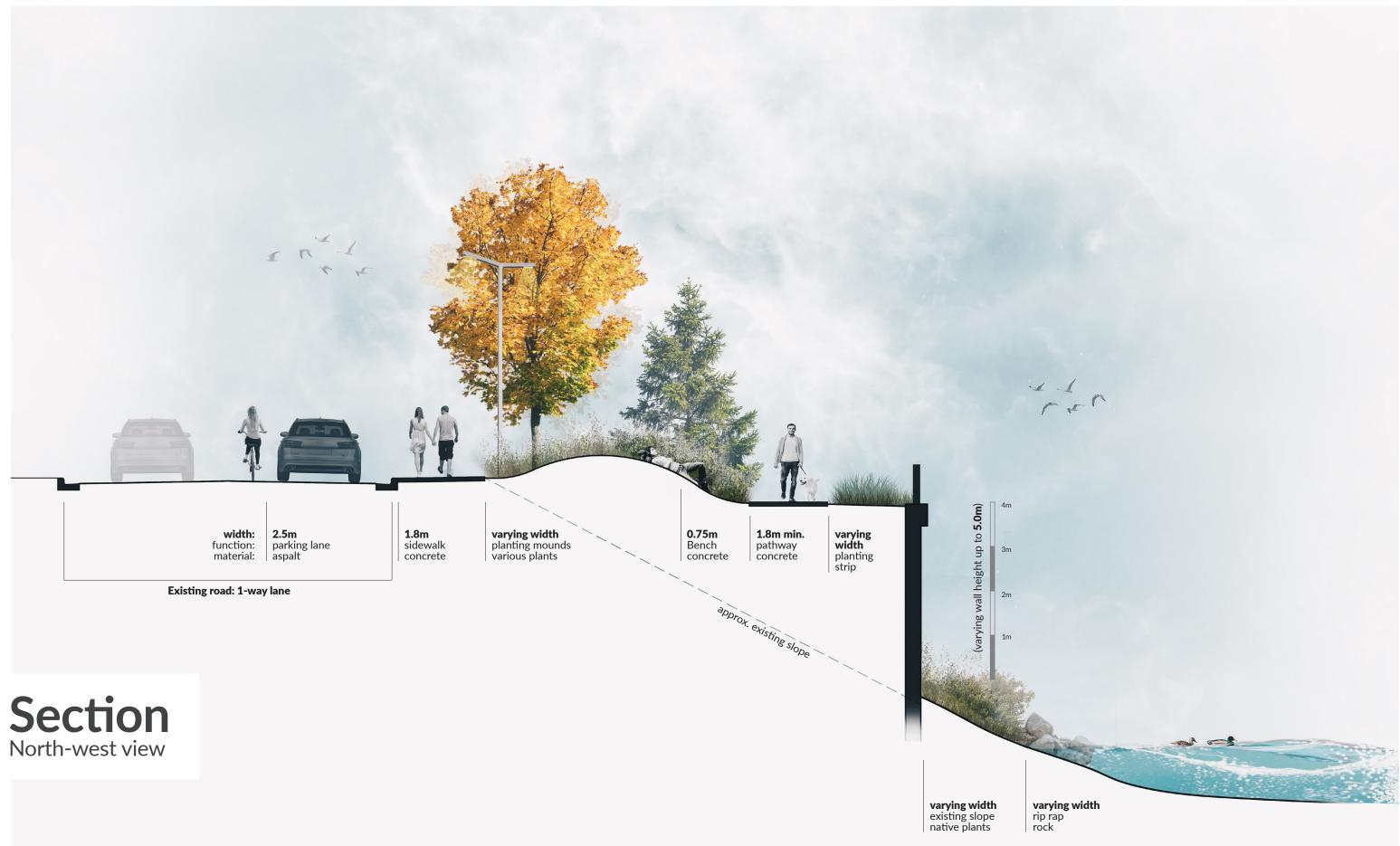












RAILING / BENCH OPTIONS

option 1: parametric design

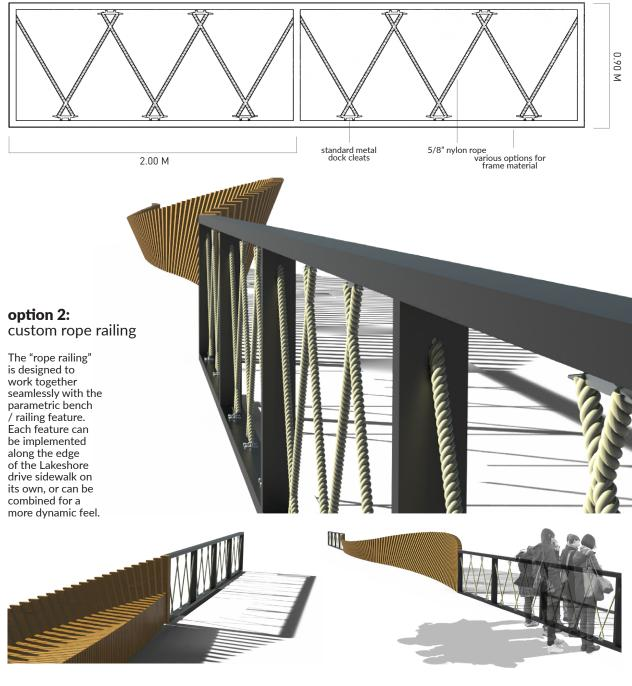
This feature is designed to be an unique attraction piece, drawing visitors in to the Lakeshore drive sidewalk. The feature can be used continuously along the walk, or placed in certain places to create focal points.

view. ax

NOTONALIANA CONTRACTION OF A CONTRACTION OF A CONTRACTION OF A CONTRACTION OF A CONTRACT OF A CONTRAC

view: section

10.00



option 3: stainless steel railing





SITE FURNITURE

The furniture selected for lakeshore drive will have a modern, polished, and simple feel to help create a landscape that doesn't distract from the beautiful views of the lake and riparian habitat.



PLANTING



SPECIES FORM